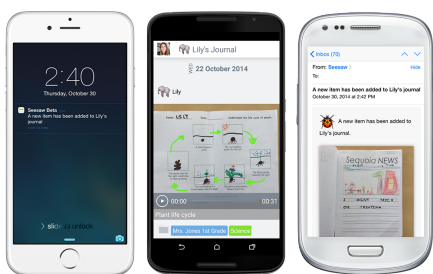




Seesaw Parent Handout

You can access your child's journal anytime via iOS app, Android app, Kindle Fire app, or on the website using other smartphones and computers



Why use Seesaw?

Gives ALL students **voice**

Makes thinking **visible** - provides insight

Creates **ownership** in learning, builds **reflection**, supports **creation**

Organizes and **shares** digital creations

Builds strong communication between home and school

Authentic audience and **feedback**

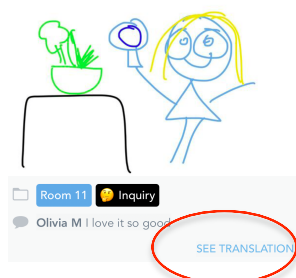
Sign up to your child's Seesaw account.

Sign up other relatives as well - you can sign up to 10 family members to a child's account.

Only you and your signed up family members can see your child's account. No other parents or community has access to it.

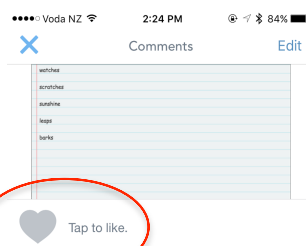
Translation Tool

If a note, caption or text comment is written in a language that is different from the language of your device, a "See Translation" option appears below the post. Click "See Translation" and Seesaw automatically translates any text into your native language.



How can you engage?

Parents can like their work



Parents can write a comment on their work



Parents can record a voice comment on their work

What does a good comment look like?

The Best Comments Help Us Learn Something New

Can you tell me more about ...
I wish I understood why ...
I am curious about ...

Be Positive and Build Each Other Up!

This was interesting to me
because ...
I think you did a great job
because ...
I really liked ... about your post.
Have you thought of ...


Always Be Curious and Respectful

What do you think about ...
Your post reminded me that ...
This is important to me because
...

How do parents join up?



1. Search for “Seesaw Parent Access” in the iTunes App Store, Google Play Store or Kindle Fire Store and download the app.
2. Tap “Create Parent Account”* and scan the QR Code on the handout.



3. Create your account. Allow notifications to get real-time updates and check out what's in your child's journal.

*If you already have an account, just sign in to your account, and choose “+Add Journal” from the left menu.